# NYE COUNTY

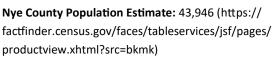
# School Population 2018-2019

10/5/	2018	
Amargosa Elementary	97	PK-5
Amargosa Middle	51	6-8
Beatty Elementary	55	РК-5
Beatty Middle	32	6-8
Beatty High	105	9-12
Duckwater Elem/Middle	13	K-8
Floyd Elementary	508	PK-5
Gabbs Combined	33	PK-12
Hafen Elementary	374	PK-5
J.G. Johnson Elem.	456	РК-5
Manse Elementary	474	PK-5
Pahrump Valley High	1,226	9-12
Pathways ES (Alt)	2	3-5
Pathways Middle (Alt)	46	6-8
Pathways High (Alt)	154	9-12
Rosemary Clarke MS	982	6-8
Round Mtn. Elem.	133	PK-5
Round Mtn. Middle	74	6-8
Round Mtn. High	66	9-12
Tonopah Elem.	169	РК-5
Tonopah Middle	95	6-8
Tonopah High	120	9-12
Warm Springs Schools	8	РК-8

### **District Transportation**

2017-2018 Budget: \$4,475,000

- 88 Daily Routes .
- 894,489 miles driven per year . on school routes
- 109,500 miles driven per year on activity . routes
- 5,160 average miles driven per day for stu-٠ dent transportation
- 3191 Students transported per day .



Nye County Area: 18,182 square miles, the 3rd largest county (in area) in the contiguous United States. Nye County Communities: Amargosa, Beatty, Duckwater, Gabbs, Pahrump, Round Mountain, Tonopah and Warm Springs.

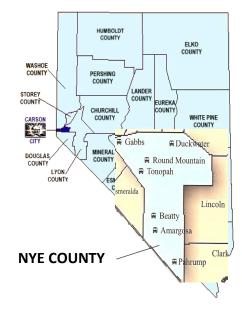
Nye County NV Official Website: www.nyecounty.net Nye County School District Website:

www.nye.k12.nv.us

**Nevada Accountability Report Card:** 

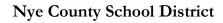
http://www.nevadareportcard.com/di/

Nevada School Performance Framework: http:// nspf.doe.nv.gov/



## Nye County School District Superintendent Dale A. Norton

484 S. West Street Pahrump, Nevada 89048 Phone: 877-727-7705 /775-727-7743 Fax: 877-727-7723 /775-727-7768 Website: http://www.ny.k12.nv.us



The largest geographical school district in the contiguous 48 states





The vision of the NCSD Board of Trustees is: Every Student a Success! Their mission is to empower students to learn at their highest level in an environment of mutual respect. Their goals are as follows:

- Embrace a culture of learning ٠ for all
- Elevate achievement for all • students
- Provide educational opportunities to support lifelong learning
- Promote ongoing family ٠ engagement in pursuit of our vision
- Increase the graduation rate
- Foster a safe and respectful ٠ learning and working environment
- Adapt and integrate technology to achieve our mission



#### 2017-2018 Count Day

Total Students: 5337

IEP Population: 783 (15.02%)

ELL Population: 449 (8.73%)

FRL Eligible Population: 4144 (80.42%)

Migrant Population: 23 (0.5%)

#### 17-18 District-Wide Student/Teacher Ratio

(state collection date: Dec 1)

 Kdg
 19:1

 1st
 19:1

 2nd
 25:1

 3rd
 23:1

 4th
 24:1

 5th
 26:1

#### 17-18 District Wide 6-12 Average Class Size

(state collection date: Dec 1)		
English	28	
Math	25	
Science	27	
Social Studies	30	

#### 17-18 Average Student Attendance: 93.7%

(first 100 days of instruction, 80 days for 4 Day Schools)

#### 16-17 Per Pupil Fiscal Information

Instruction: 52.4%, Instruction Support: 13.9% Operations: 25.8%, Leadership: 7.9% Total Expenditures: \$12,291

2018 Graduation Rate - 79.31%

Elementary ELA Proficiency (CRT) - 43.4% Middle ELA Proficiency (CRT) - 39.1%

Elementary Math Proficiency (CRT) - 35.3% Middle Math Proficiency (CRT) - 24.1%

> 2016-2017 Annual Dropout Rate Grades 6th -12th: 2.3%

#### 17-18 Staffing

Full Time Licensed Teachers: 279 (36%) Administrators: 28 (4%) Other Staff: 462 (60%) Average Teacher Salary + Benefits: 80,709 Average Teacher Attendance: 94.9% Teachers with advanced degrees: 52%

# **Targeting Student Achievement**

NCSD is focused on fostering and supporting high achieving schools through:

- ◆ Teacher collaboration time each morning
- $\blacklozenge$  A guaranteed and viable curriculum
- Common formative and summative assessments
- Data-driven decisions and standards based instruction
- Commitment to positive behavior supports and a safe learning environment

# Parents receive regular reports of student progress and achievement which include:

- Parent-Teacher Conferences in October and March
- ♦ Progress reports every 3-5 weeks
- Results from district, state, and national assessments (Smarter Balance, ACT, End of Course, NWEA MAP tests)

Intervention and enrichment are available to students to maximize their potential.

## **Curriculum & Instruction**

- The Nevada Academic Content Standards are used to guide instruction in all district schools to prepare students for career, college, and civic readiness.
- Comprehensive, rigorous and relevant PreK -12 district-wide curriculum, aligned with the Nevada Academic Content Standards, supports success for all students.
- Honors and AP courses in grades 6-12 are taught throughout Nye County School District including remote rural areas.
- Career and Technical Education (CTE) is offered in our high schools. Programs of study include Architectural Drafting & Design, Agriculture & Natural Resources, Auto-

motive Technology, Business & Marketing Education, Culinary Arts, Family & Consumer Sciences, Foods & Nutrition, Furniture & Cabinet Making, Graphic Design, Photography, Video Production, and Welding Technology.

- ◆ Teachers and administrators are held to the high standards of the Nevada Educator Performance Framework to give ALL students the opportunity and support they need to be successful.
- To ensure excellent instruction for every student in every class every day, the district supports collaborative professional learning communities to develop and retain high quality teachers and administrators who implement the guaranteed curriculum and plan for intervention and enrichment



There are 452 active volunteers providing service to Nye County School District and have accrued 27,604

hours of volunteer service in areas of need within Nye County School District. Contact the NCSD Volunteer Office at 775-727-1875, or visit them at 1020 E. Wilson Road if you are interested in volunteering for NCSD.

#### **NCSD** Financial Information

#### Major Categories:

Operational Budget:	\$ 63,879,518
Capital Projects:	<b>\$</b> 663,350
State/Federal Grants:	\$ 6,172,018
Debt Service:	\$ 14,180,996
Other:	\$ 12,136,500